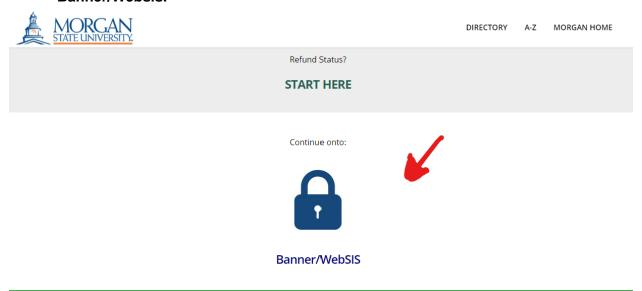
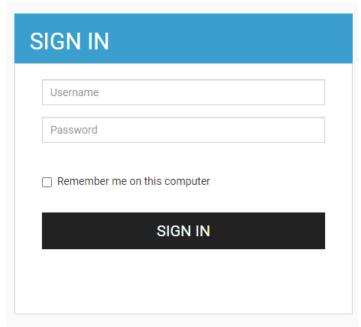
#### How to make a payment


1. Visiting <a href="https://gateway.morgan.edu/cas/">https://gateway.morgan.edu/cas/</a> and click on the lock that says Banner/Websis.



2. Using the credentials that you were provided in your admissions materials, enter your username and password. If you have any issues logging in, please visit <a href="https://www.morgan.edu/technologyfaq">https://www.morgan.edu/technologyfaq</a> for additional information and assistance.



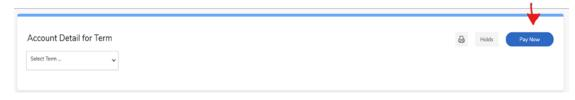
#### 3. Click on Student SelfService.



# 4. Click "Account Detail for Term" to review your bill.

Access Orientation	Pay Confirmation Fee (New Admits)
Financial Aid	Institutional Aid
Student Profile View Grades Academic Transcript (Unofficial) Request Official Academic Transcript View Status of Transcript Request View Status of Enrollment	Apply to Graduate View Application to Graduate Degree Works Registration Starfish Schedule Planner
Account Detail For Term Account Summary Account Information Pay Now	Tax Notification (1098-T) Statement and Payment History Payment and Deposit Processing Reinstatement Survey

# 5. Click "Pay Now".



# 6. Click "Pay Online Now".

Please Click on the Cashier Button below if you wish to pay your tuition and fees
Pay Online Now

Skip to top of page Release: 8.2.0

© 2021 Ellucian Company L.P. and its affiliates.

7. Select "Make a Payment". Enter the amount you want to pay and follow the prompts.

